The Safety Cable[™] Terminator Tool

The unique tensioning/crimping Terminator Tool tensions the cable, crimps the ferrule on the cable, and cuts the cable flush with the ferrule. This tool utilizes the best principals of ergonomic design, user-friendly features, and improved operational durability. It is so user friendly that an entry level technician can learn the Safety Cable installation method in less than 30 minutes.

The short length of this tool allows the user to get into tight places where access is restricted. The ergonomic design comfortably fits the operator's hand. The robust construction and the precise dimensional quality of the tool provide the reliability and repeatability that you are looking for. The tool nose can be rotated 360° for the optimum position of each Safety Cable[™] installation while allowing the tool to stay in a comfortable ergonomic position.

The tension setting on the Safety Cable[™] Terminator Tool is fully adjustable by the user. The cable tension can easily be increased or lessened by turning an adjustment screw in the tension wheel assembly.

	Tool Part Number	Cable Diameter	Nose Length
.022" Tools	BM203	.022"	3"
	BM205	.022"	5"
	BM207	.022"	7"
.032" Tools	BM323	.032"	3"
	BM325	.032"	5"
	BM327	.032"	7"
.040" Tools	BM403	.040"	3"
	BM405	.040"	5"
	BM407	.040"	7"

This series of ergonomic Terminator Tools will enhance the

efficiency and cost savings that can be realized from the use

The Safety Cable[™] Terminator Tools are available in three

cable diameter configurations: a tool .022" diameter cable,

one for .032" diameter cable, and one for .040" diameter

cable. A specific tool is required to apply each diameter

cable. If you are installing different diameters of cable,

you will need multiple tools. All tools are available with

a 3", 5" or 7" inch nose.

0

of Bergen Safety Cable[™] System as an alternative to lockwire.

Terminator Tool (pkg. 1 per box)

Connect with Bergen Cable



For over 60 years Bergen Cable has been the name associated with wire rope and mechanical cable assemblies. We are a leader in providing solutions in the development of new products as well as providing value engineering assistance to existing products. Our long-standing reputation for excellence stems from our experienced team of professionals. Operators to engineers are supported with the best equipment, fine-tuned manufacturing techniques and the highest standard of quality assurance.

As your cable connection for mechanical controls, we at Bergen Cable have a built-in flexibility in our manufacturing process to meet the ever changing design and quality demands of our customers. We have experience in a wide range of applications including Aerospace, Aircraft, Furniture, Medical, Military, Transport, Robotics and OEM.

Connect with Bergen Cable and we will work with your engineering team to develop a cost effective, reliable solution -- designed to your exact specifications and meeting your needs for reliable, robust and long-life cable assemblies. Whatever your requirements, we can provide prototypes, short runs, production runs and just-in-time (Kanban) deliveries.

The right solution for your cable assembly requirements can save your company money while ensuring the most effective design for your application. Whatever your mechanical control cable needs -- consult us first.

Some of the most demanding product applications rely on Bergen Cable, that's why many of the top OEMs refer to us as their "Cable Connection."

We invite you to connect with us to meet all your cable assembly requirements.

Call us at **973-276-9596**, fax us at **973-276-9566** or email us at sales@bergencable.com.

www.BergenCable.com

Bergen Cable Technology, LLC 343 Kaplan Drive Fairfield, NJ 07004 USA



LIMITED WARRANTY AND LIMITATION OF LIABILITY

(a) LIMITED WARRANTY: BCT warrants each new product sold by it to be free from defects in material and workmanship under normal use and service. BCT's obligation under this warranty is limited to the free correction or, at BCT's option, the refund of the purchase price of any such product which proves defective in normal service within ninety (90) days after delivery to the first user, provided that the product is returned to BCT with all transportation charges prepaid and which shall appear to BCT's satisfaction, after BCT's inspection, to have been defective in material or workmanship, it being understood that BCT products are not consumer products. This warranty shall not cover any damage to any product which, in the opinion of BCT, was caused by normal wear, misuse, improper operation, tampering, neglect, or accident. This warranty is in lieu of all other warranties express or implied. No warranty, express or implied, is made or authorized to be made or assumed with respect to products of Bergen Cable Technology other than those herein set forth.

(b) LIMITATION OF LIABILITY: BCT IS NOT LIABLE FOR CONSEQUENTIAL OR SPECIAL DAMAGES OF ANY NATURE OR KIND RESULTING FROM THE USE, OR MISUSE OF ANY OF ITS PRODUCTS. OWNERS AND USERS OF BCT PRODUCTS ASSUME FULL **RESPONSIBILITY FOR INSTRUCTING** THEIR EMPLOYEES IN THE PROPER AND SAFE USE OF SUCH PRODUCTS.

(c) SEVERABILITY: If any provision herein is held to be in violation of any Federal, State or Local statute or regulation of illegal or unenforceable for any reason, said provision shall be self-deleting without affecting the validity of the remaining provisions.

(d) TOOLING OR TOOLING COMBINATIONS SUGGESTED BY BCT may or may not cover a user's specific contract manufacturing requirements. It is the user's responsibility to conduct sufficient testing to validate the suitability of the BCT product(s) selected for the specific requirements of each particular application. BCT DISCLAIMS ANY LIABILITY DIRECT OR CONSEQUENTIAL ARISING FROM USER'S FAILURE TO CARRY OUT SUCH VALIDATION TESTING.





Install Cable

Apply Ferrule



The Most Advanced Concept in Fastening Technology is now the World Standard for Fastener Retention

Tension Cable



View a step-by-step Training Video at www.BergenCable.com

Recognized by FAA, SAE, NASA and others

From Aerospace OEMs to Overhaul and Repair Safety Cable Improves Safety While Reducing Costly Installation and Removal Time

Loose fasteners on aircraft engines have **DRAMATIC TIME SAVINGS IN** provided engineers with a challenge since **INSTALLATION AND REMOVAL** the very beginnings of flight. They not only WITH A BETTER FINISHED PRODUCT jeopardize the parts they secure but can fall into the wrong part of the engine. Yet lockwiring fasteners is a time consuming and troublesome process.

Safety Cable[™] was developed in 1987 by Bergen Cable Technology in conjunction with GE Aircraft Engines and has replaced what was once one of the most troublesome, time-consuming and error-prone of all manufacturing and repair processes lockwiring of fasteners - and replaced it with a simple two-step procedure. It is the **BEFORE SAFETY CABLE™** safest, most cost effective, easiest to install fastener retention system available.

The system consists of Bergen Cable Technology's cable, ferrules and a patented, all in one tensioning, crimping and cutting tool. It permits manufacture and repair in half the time* required for lockwire, reduces rework and inspection while eliminating installation hazards through removal of any sharp edges that can injure operators or tear protective clothing.

After a cable is threaded through the fasteners and a loose ferrule inserted, the crimping tool tensions the assembly, crimps the loose ferrule and cuts the excess cable flush to the ferrule – all in one smooth motion.

The entire system is so user friendly that entry-level technicians can learn the Safety Cable[™] installation method in less than thirty minutes - and be ready to competently and efficiently secure fasteners on even the most complex, hard to reach AFTER SAFETY CABLE™ components.

Today, Bergen's Safety Cable[™] System is saving countless hours in aerospace manufacturing for companies such as General Electric Aircraft Engines, Boeing, Pratt and Whitney, Rolls Royce, and Woodward Governor.

The best way to appreciate the dramatic improvement in installation efficiency made possible by the Safety Cable[™] System is to compare it with installing fasteners the old fashioned way with lockwire.



Lockwiring just two fasteners required threading a single strand of wire through the fastener holes, manually doubling it over and twisting it with a pair of pliers all while maintaining a positive pull and allowing for sufficient flex. To compound these installation difficulties, operators needed to determine which direction the twist should go from one fastener to the next to assure that the wire would not slip up and over the bolthead or leave a gap at the beginning of the twist. In addition, "pigtails" required no less than four twists. The procedure was repeated until – finally - excess wire was cut off and the end twisted under to prevent snagging. One mistake and the entire, time-consuming process had to be repeated.



This inefficient, error-prone process o lockwire ended with the advent of Safety Cable[™]. Today, operators simply install cable through fasteners in a neutral or positive position, insert a loose ferrule on to the cable, string the end of the cable through a special Bergen tool and tension the assembly to the preset load. The tool crimps the ferrule and cuts the cable flush to the ferrule in one smooth motion.

provides international and domestic OEM and aftermarket customers in aerospace, government, military, ship building, power generation, electronics, drilling systems and pipelines with a new level of safety and quality assurance - with a fastener retention system that saves time and money while assuring a better finished product.

Bergen's innovative Safety Cable[™] System

*Tests on engines at GE Aircraft Engine facilities demonstrate that the use of Safety Cable results in a 50% reduction in installation time with consistently superior quality and lower assembly costs.

APPROVALS AND LISTINGS FΔΔ

Defined for use in aircraft by FAR 43.13(a). Classified as a standard part under FAR 21.303(b)(4). Major engine and airframe manufacturers publish and maintain FAA approved 70-XX-XX series standard documents.

SAE

Approved for procurement and installation under AS567, AS4536, AS3509, AS3510, AS3511 and AS3655.

Approved for use by document number CR-4473.

SBAC

Approved for procurement and installation under AS63238 through AS63239.

Military

Meets all requirements of MIL-STD-763 and various service branch technical manuals. Meets all requirements of NASM33540. Meets performance and material specifications of NASM20995.

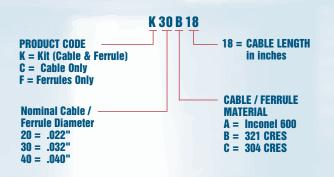
National stock numbers have been assigned to specific sizes of our tools and components. Contact Bergen for details.

OEM

Many companies operating in diverse industries have developed standards and drawings for Safety Cable.

Ordering Safety Cable™ Components

Bergen Cable Technology Part Number System

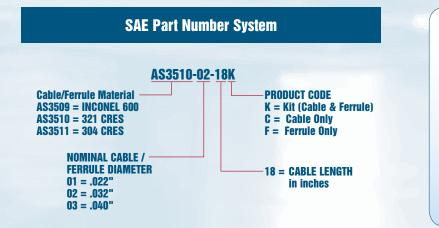


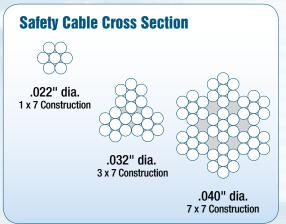


Safety Cable[™] Kits

P/	PART NUMBER				
(INCONEL 600) AMS5687 AS3509	(321 CRES) AMS5689 AS3510	(304 CRES) AMS5697 AS3511	NOMINAL Cable Diameter	CABLE Length	
K20A09	K20B09	K20C09	.022"	9"	
K20A12	K20B12	K20C12	.022"	12"	
K20A18	K20B18	K20C18	.022"	18"	
K20A21	K20B21	K20C21	.022"	21"	
K20A24	K20B24	K20C24	.022"	24"	
K30A09	K30B09	K30C09	.032"	9"	50 Cable w/ Ferru Magazir + 50 Ferrul
K30A12	K30B12	K30C12	.032"	12"	
K30A18	K30B18	K30C18	.032"	18"	
K30A21	K30B21	K30C21	.032"	21"	
K30A24	K30B24	K30C24	.032"	24"	in Magaz
K40A09	K40B09	K40C09	.040"	9"	
K40A12	K40B12	K40C12	.040"	12"	
K40A18	K40B18	K40C18	.040"	18"	
K40A21	K40B21	K40C21	.040"	21"	
K40A24	K40B24	K40C24	.040"	24"	

Inconel 625 (AS3655) is available, call Bergen Cable Technologies for details. Inconel 625 (AS3655) is available, call Bergen Cable Technologies for details.







Safety Cable™ Cables

				1. 1. 1. 1. 1. 1. 1. 1. 1. 1. 1. 1. 1. 1		
	PART NUMBER			NOMINAL		
	(Inconel 600) AMS5687 AS3509	(321 CRES) AMS5689 AS3510	(304 CRES) AMS5697 AS3511	NOMINAL Cable Diameter	CABLE Length	
	C20A09	C20B09	C20C09	.022"	9"	
	C20A12	C20B12	C20C12	.022"	12"	
	C20A18	C20B18	C20C18	.022"	18"	
	C20A21	C20B21	C20C21	.022"	21"	
	C20A24	C20B24	C20C24	.022"	24"	
	C30A09	C30B09	C30C09	.032"	9"	
	C30A12	C30B12	C30C12	.032"	12"	
	C30A18	C30B18	C30C18	.032"	18"	Safety Cable 50 Cables
	C30A21	C30B21	C30C21	.032"	21"	
	C30A24	C30B24	C30C24	.032"	24"	
	C40A09	C40B09	C40C09	.040"	9"	
	C40A12	C40B12	C40C12	.040"	12"	
	C40A18	C40B18	C40C18	.040"	18"	
	C40A21	C40B21	C40C21	.040"	21"	
	C40A24	C40B24	C40C24	.040"	24"	



Safety Cable[™] Ferrules

PART NUMBER			NOMINAL				
Inconel 600) AMS5687 AS3509	(321 CRES) AMS5689 AS3510	(304 CRES) AMS5697 AS3511	CABLE	FERRULES			
F20A	F20B	F20C	.022"				
F30A	F30B	F30C	.032"	50 Ferrules in Magazine			
F40A	F40B	F40C	.040"				
	Inconel 600) AMS5687 AS3509 F20A F30A	Inconel 600) (321 CRES) AMS5687 AMS5689 AS3509 AS3510 F20A F20B F30A F30B	Inconel 6000 AMS5687 AS3509 (321 CRES) AMS5689 AS3510 (304 CRES) AMS5697 AS3511 F200A F20B F20C F30A F30B F30C	Inconel 600 AMS5687 AS3509 (321 CRES) AMS5689 AS3510 (304 CRES) AMS5697 AS3511 NOMINAL CABLE DIAMETER 20A F20B F20C .022" 30A F30B F30C .032"			

Inconel 625 (AS3655) is available, call Bergen Cable Technologies for details.

LENGTH NOTE: Choose a length that allows the cable to route through the pattern and then into the tool using the formula:

LONGEST PATTERN LENGTH + TOOL NOSE LENGTH + 7 INCHES = CABLE LENGTH.

MATERIAL NOTE: 321 CRES is standard for the Aerospace Industry

Most Safety Cable[™] products are available in small quantities from our inventory (150 piece minimum order). Each Safety Cable[™] component is manufactured and packaged to the stringent requirements of SAE AS4536 and AS3509 or AS3510 or AS3511 part Specifications.

Contact Bergen for special Safety Cable applications.

Safety Cable[™] Accessories

Periodic verification of tool settings is done with the Torque Verification Block. Indenter and tensioning mechanism settings should be verified periodically.



TB201 Torque Verification Block for a quick-check method of correct tool operation.



TW-150 Precision Torque Wrench for use with torque verification block.

45-6N Cutter/gripper for removing lockwire or safety cable.



MPT-250B-S Lab model electronic load tester for tension and ferrule pull-off tests.

COMPLETE SAFETY CABLE SYSTEM TOOL BOX

Safety Cable System Tool Boxes are a composite of all the necessary components, and instructions to efficiently install Safety Cable. A Terminator tool, cables, ferrules, verification block, and accessories are packaged in a durable case, organized by contoured foam cavities, and include installation instructions. Kits with multiple size Terminator tools and cable diameters are also available. Contact Bergen for details.

